

CLINICAL CASE REPORT

ELIZ® + OSIQ® (using FUSE'M®) USE IN ONE LEVEL POSTERIOR LUMBAR INTERBODY FUSION

Dr. Prina, José Ricardo, Dr. Gutierrez, Ramiro, Dra. Cassini, Florencia, Dr. Quinteros Manuel. (Clinica Güemes, Lujan, Provincia de Buenos Aires, Argentina)

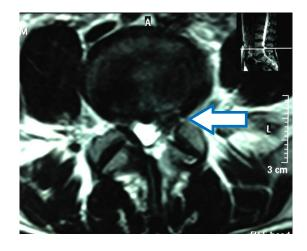
INTRODUCTION

- 48 years-old woman, active
- Disc herniation L4-L5
- History of microdisectomy L4-L5
- Left lumbosciatic pain
- Failure of non-operative treatment
- Selective nerve root block

PRE OPERATIVE X-RAY

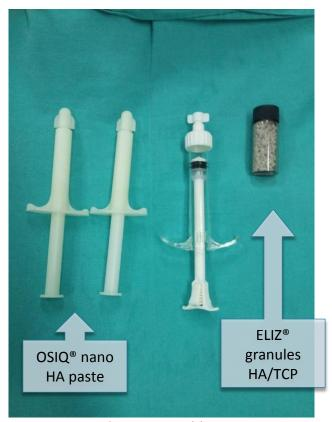
Disc hernation L4-L5, Modic I.







SURGICAL PHOTOS - 5/28/14



Product at OR Table





PLIF filled with FUSE'M



FUSE'M applied in the Spine



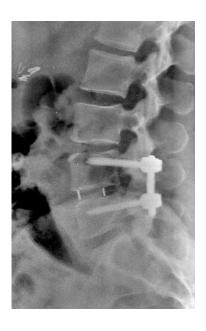
SURGICAL TECHNIQUE - 5/28/14

- Classical posterior approach
- L4 left Laminotomy, Root decompression
- Discectomy, OLIF
- Bilateral pedicle screw L4 L5
- Using ELIZ® + OSIQ® (FUSE'M) interbody and posteriolateral

IMMEDIATE POST OPERATIVE CARE

- A standard post-operative protocol was applied with a full weight-bearing at day one.
- Patient was discharged on day 3 and went back home

POST OPERATIVE X-RAY





3 months POST OPERATIVE X-RAY





Page **3** of **5**



6 months POST OPERATIVE X-RAY





8 months POST OPERATIVE CT scan

The interbody fusion bridge may be observed at the L4-L5 level in the sagittal section.







CLINICAL OUTCOME

The patient has a radicular score VAS = 0 and lumbar score VAS = 2/10 During preoperative those values were 9 and 7, respectively

CONCLUSION

- After 8 months the implant is well osseointegrated and allows a bridge between L4-L5. It is clearly seen ELIZ® + OSIQ® (FUSE'M) grants effectiveness in achieving intersomatic arthrodesis and performing a 360 degree fusion.
- The use of ELIZ® + OSIQ® (FUSE'M) provides an alternative to iliac graft harvesting, thus lowering surgical morbidity rates, given 20% of patients suffer from residual pain where the iliac crest graft was taken from.



For further information or questions, please contact KYERON BV.

KYERON BV

PO Box 1069 7500 BB Enschede



www.kyeron.nl info@kyeron.nl 0031 53 851 0417

All rights reserved.